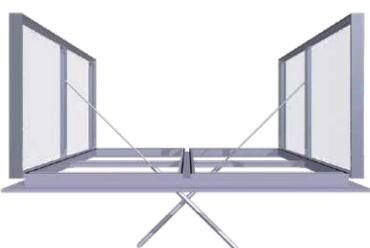
FUMETICA DOUBLE FLAP VENTILATOR DATA SHEET

APPLICATION

Smoke Control Fumetica is a double flap system suitable for the extraction of smoke and heat, daily ventilation and use as a skylight. The system is certified in accordance with EN12101-2 Smoke and heat control systems - Part 2: in addition to meeting and exceeding the requirements of AS2665 Smoke/Heat venting systems. Its large dimensions, a geometric surface area up to 7.5 m², makes the Fumetica ideally suited to the effective extraction of significant quantities of (polluted) hot air and smoke. A sophisticated production method enables this flap ventilator, which has fall prevention feature, to be manufactured in any desired dimensions and for every flat buildin application.

Area of application: particularly suitable for distribution centres, storage facilities, production environments and industries where it is important that the product is free of silicones or other harmful substances.



Double flap smoke and heat exhaust ventilator with large extraction capacity

High performance for a competitive price

Fumetica offers a functional solution, whereby reliability, price and guaranteed performance go hand in hand. You can completely rely on the Fumetica for a healthy and (fire) safe indoor climate!

Day-Lite Kapture: high performance prismatic skylights

The Fumetica is available in different base types, with pneumatic or electric controls, and (un) insulated aluminum or transparent flaps or Day-Lite Kapture high performance prismatic skylights for maximum daylight exposure and diffusion of natural light.

We believe people deserve to work & live in safe & beautiful buildings.









SPECIFICATIONS FUMETICA - EN 12101-2 CERTIFIED

Fumetica (un)insulated

Weight base and flap in kg

| Type | TThroat size width x length (mm) | Geometric surface (Av) in m ² | C _w -value | A _a -value | elever With upstand | h=350 mm | onlect ^{-enco} With conical upstand | A _a -value | Uninsulated aluminium | Insulated aluminium | Transparent multi-walled polycarbonate Isolux | Prismatic skylight Day-Lite Kapture |
|----------|-------------------------------------|---|-----------------------|-----------------------|---------------------|----------|--|-----------------------|-----------------------|---------------------|--|--|
| | ⊢ > nrtrol Fumetica | U.£ | e _{vw} value | in m² | | in m² | | in m² | | <u> </u> | μq | |
| 1010 | 1000 x 1000 | 1.00 | 0.52 | 0.52 | 0.51 | 0.51 | 0.36 | 0.52 | 29 | 32 | 26 | _ |
| 1015 | 1000 x 1500 | 1.50 | 0.56 | 0.84 | 0.55 | 0.83 | 0.43 | 0.88 | 35 | 40 | 31 | _ |
| 1020 | 1000 x 2000 | 2.00 | 0.58 | 1.16 | 0.57 | 1.14 | 0.46 | 1.21 | 42 | 48 | 37 | _ |
| 1025 | 1000 x 2500 | 2.50 | 0.59 | 1.48 | 0.59 | 1.48 | 0.48 | 1.56 | 48 | 56 | 42 | _ |
| 1030 | 1000 x 3000 | 3.00 | 0.60 | 1.80 | 0.60 | 1.80 | 0.50 | 1.92 | 55 | 65 | 47 | _ |
| 1510 | 1500 x 1000 | 1.50 | 0.56 | 0.84 | 0.55 | 0.83 | 0.43 | 0.88 | 35 | 40 | 31 | _ |
| 1515 | 1500 x 1500 | 2.25 | 0.60 | 1.35 | 0.60 | 1.35 | 0.50 | 1.45 | 42 | 50 | 37 | - |
| 1520 | 1500 x 2000 | 3.00 | 0.62 | 1.86 | 0.62 | 1.86 | 0.54 | 2.02 | 50 | 59 | 43 | _ |
| 1525 | 1500 x 2500 | 3.75 | 0.63 | 2.36 | 0.63 | 2.36 | 0.56 | 2.57 | 57 | 69 | 49 | - |
| 1530 | 1500 x 3000 | 4.50 | 0.64 | 2.88 | 0.64 | 2.88 | 0.58 | 3.16 | 64 | 79 | 55 | - |
| 2010 | 2000 x 1000 | 2.00 | 0.58 | 1.16 | 0.57 | 1.14 | 0.46 | 1.21 | 40 | 47 | 36 | - |
| 2015 | 2000 x 1500 | 3.00 | 0.62 | 1.86 | 0.62 | 1.86 | 0.54 | 2.02 | 49 | 59 | 42 | - |
| 2020 | 2000 × 2000 | 4.00 | 0.64 | 2.56 | 0.64 | 2.56 | 0.58 | 2.81 | 57 | 70 | 49 | - |
| 2025 | 2000 x 2500 | 5.00 | 0.65 | 3.25 | 0.65 | 3.25 | 0.60 | 3.56 | 66 | 82 | 56 | - |
| 2030 | 2000 x 3000 | 6.00 | 0.66 | 3.96 | 0.66 | 3.96 | 0.62 | 4.36 | 74 | 94 | 62 | - |
| 2510 | 2500 x 1000 | 2.50 | 0.59 | 1.48 | 0.59 | 1.48 | 0.48 | 1.56 | 46 | 54 | 40 | - |
| 2515 | 2500 x 1500 | 3.75 | 0.63 | 2.36 | 0.63 | 2.36 | 0.56 | 2.57 | 55 | 68 | 48 | - |
| 2520 | 2500 × 2000 | 5.00 | 0.65 | 3.25 | 0.65 | 3.25 | 0.60 | 3.56 | 65 | 81 | 55 | - |
| 2525 | 2500 x 2500 | 6.25 | 0.66 | 4.13 | 0.67 | 4.19 | 0.63 | 4.59 | 74 | 95 | 62 | - |
| 2530 | 2500 × 3000 | 7.50 | 0.67 | 5.03 | 0.68 | 5.10 | 0.65 | 5.62 | 84 | 108 | 70 | - |
| Smoke Co | onrtrol Fumetica D | ay-Lite Ka | apture | 1 | | | 1 | r | | I | 1 | |
| 1520 | 1500 x 2000 | 3.00 | 0.61 | 1.83 | 0.61 | 1.83 | 0.55 | 2.06 | - | _ | - | 59 |
| 1525 | 1500 x 2500 | 3.75 | 0.63 | 2.36 | 0.62 | 2.33 | 0.58 | 2.66 | - | - | - | 69 |
| 1530 | 1500 x 3000 | 4.50 | 0.64 | 2.88 | 0.63 | 2.84 | 0.60 | 3.26 | - | - | - | 79 |
| 2030 | 2000 x 3000 | 6.00 | 0.66 | 3.96 | 0.65 | 3.90 | 0.65 | 4.58 | - | - | - | 94 |
| 2530 | 2500 x 3000 | 7.50 | 0.67 | 5.03 | 0.67 | 5.03 | 0.68 | 5.88 | - | - | - | 108 |

All dimensions of type 1010 to 2530 are available as standard, intermediate dimensions on request (with the exception of Fumetica Day-Lite Kapture). C_v values of the Fumetica are tested in combination with a wind baffle. The height of the wind baffle varies per dimension. This can change according to the build-in situation. Wind baffles for Fumetica Day-Lite Kapture are compulsory for smoke and heat application.

 $A_a = Cvw x$ geometric surface (A_v)

¹⁾ Geometric surface in combination with conical upstand = throat size Fumetica + 200 mm

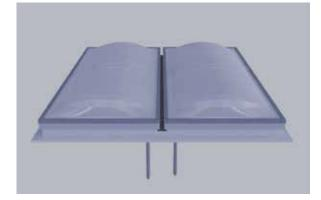


We believe people deserve to work & live in safe & beautiful buildings.



00 665 471 | info@smokecontrol.com.au | www.smokecontrol.com.au

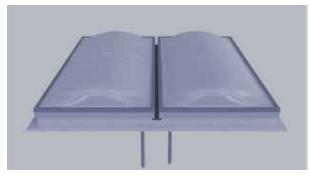
DATA SHEET Fumetica Double Flap Ventilator



Base: uninsulated or insulated aluminium 30 mm

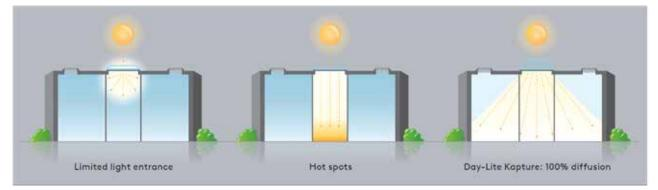
- Flaps at an inclination of 0 °:
 - uninsulated
 - insulated aluminium 20 mm
 - Isolux 16 mm clear/opal
- Significant flexibility in dimensions and flange type
- U = 1.4 5.6 W/m2K

Fumetica



Fumetica Day-Lite Kapture

- Base: uninsulated or insulated aluminium 30 mm
- Flaps at an inclination of 0°:
 - High prismatic skylight (choice of 1 or 2 sides)
 - Other flap side supplemented with uninsulated / insulated aluminum 20 mm / Isolux 16 mm clear / opal
- Available in 5 sizes (see table)
- U = 1.8 3.3 W/m2K



Combine maximum daylight exposure with ventilation and fire safety



We believe people deserve to work & live in safe & beautiful buildings.



MATERIAL

Base and flanges: sea water and corrosion resistant
EN AW 5754 (AlMg3) aluminium sheet material.
Choice of uninsulated base or 30 mm insulated base.
Seal: covered all round with PE tape, which prevents
freezing in position and guarantees high air density.
Hinges: stainless steel.

Flaps: uninsulated or 20 mm insulated aluminium, clear or opal multi-walled polycarbonate filling 16 mm, Day-Lite Kapture high performance prismatic skylights.

Finish: mill finished, coated in a standard RAL colour or anodised (limited sizes).

OPERATION

Natural ventilation:

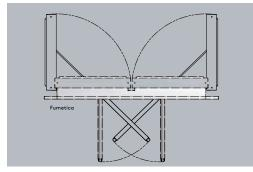
- P2 double-acting compressed air operation
- M motor operation

Fire ventilation according to EN 12101-2:

- P2B double-acting compressed air operation with fire function
- PB-FS single-acting compressed air operation with fire function fail safe
- M motor operation

ACCESSORIES

- Bird or insect mesh
- Insulated flanges
- Fall-through safety mesh
- Lifting eyes



Cross Section

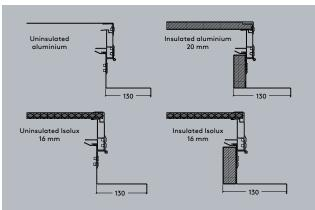
TEST RESULTS ¹⁾

| | | | EN 12101-2 | | |
|------------------------------|----------------------------------|--|-------------------------------|---------------------------------|--|
| | | FUMETICA | | FUMETICA DAY-LITE KAPTURE | |
| Fire & reliability test / WL | | B300, Re300, WL | B300, Re300, WL1500 | | |
| Type P2B | | SL800, T(00) SL500, T(-15) | SL750, T(00) SL500, T(-15) | | |
| OPERATION | Type M24V: | Isolux flap: | SL750, T(00) SL500, T(-15) | SL750, T(00) | |
| | | Aluminium flap: | SL750, T(00) SL500, T(-15) | SL500, T(-15) | |
| | Type PBFS: | SL500, T(00) SL250, T(-15) | SL500, T(00) SL250, T(-15) | | |
| | - | OTHER SPECIFICA | TIONS | | |
| | , | /stem = 1.4 - 5.6 W/ depending on dime | 5 | | |
| | Air permeat | oility: EN 1026: 600 | Pa, EN 12207: clas | s 2 | |
| | Watertightn | ess: EN 1027: 600 P | a, EN 12208: class | 9A | |
| | | varying wind loads: 500 in accordance v | , , | . , | |
| | In closed position: f (with t | all-through safety he exception of Day | | ce: SB1200 | |


WL / SL is based on maximum dimension typ If type < 2530 higher WL / SL are possible</p>

RECYCLABLE

The aluminium that is used for the production of the Smoke Control Fumetica consists of 80% recycled aluminium. Recycling aluminium produces 60 to 80% less CO2 emissions than the production of primary aluminium.



DAY-LITE KAPTURE TRIPLE SKIN PRISMATIC SKYLIGHT



Base and flaps



We believe people deserve to work & live in safe & beautiful buildings.



1300 665 471 | info@smokecontrol.com.au | www.smokecontrol.com.au